

# THE FIRST QUARTERLY REPORT

31 MARCH 2021

PRASAC MICROFINANCE INSTITUTION PLC.

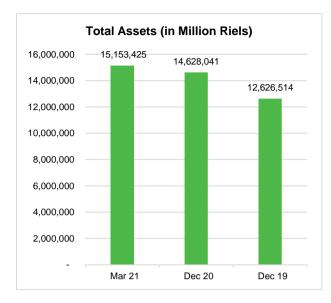
## FINANCIAL HIGHLIGHT

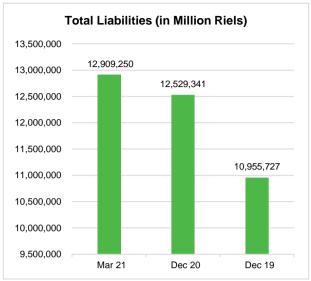
Financial Position (in Million Riels)	March 2021	December 2020	December 2019
Total Assets	15,153,425	14,628,041	12,626,514
Total Liabilities	12,909,250	12,529,341	10,955,727
Total Shareholders' Equity	2,244,175	2,098,700	1,670,787
Profit/(Loss) (in Million Riels)	Quarter 1 2021	Quarter 1 2020	Quarter 1 2019
Total Revenues	506,875	447,438	354,582
Profit/(Loss) Before Tax	181,630	124,542	108,486
Profit/(Loss) After Tax	145,978	99,496	86,603
Total Comprehensive Income	145,475	97,593	85,878
Financial Ratios (for Banking and Financial Institutions)	March 2021	December 2020	December 2019
Solvency Ratio	17.77%	18.91%	20.23%
Debt to Equity Ratio	575.23%	597.00%	655.72%
Liquidity Coverage Ratio	188.46%	232.78%	172.94%
Non-Performing Loans Ratio	1.38%	1.37%	0.31%
Deposit to Loan Ratio	68.50%	69.74%	73.59%
Financial Ratios (for Banking and Financial Institutions)	Quarter 1 2021	Quarter 1 2020	Quarter 1 2019
Return on Average Assets (1)	0.98%	0.73%	0.69%
Return on Average Equity (1)	6.72%	5.28%	5.97%
Interest Coverage Ratio	189.11%	163.32%	172.35%
Earnings per Share (For equity listed entity)	N/A	N/A	N/A
Dividend per Share (For equity listed entity)	N/A	N/A	N/A
Other Important Ratios (If any)	N/A	N/A	N/A

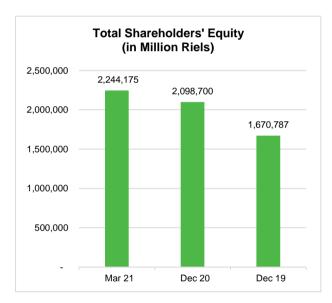
\_

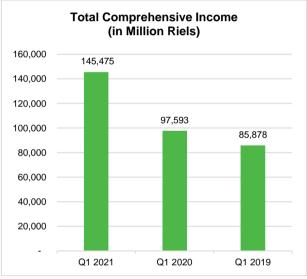
<sup>(1)</sup> The ratios were calculated by using net profit for the three-month period from 01 January to 31 March 2021

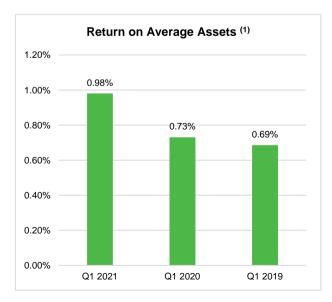
#### FINANCIAL SUMMARY CHARTS

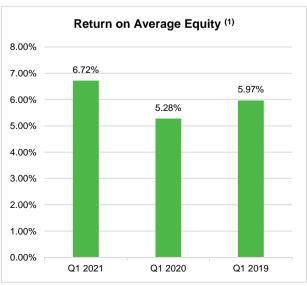












## **BOARD OF DIRECTORS**



Mr. Kwi Sang JUN Chairman



Mr. Ishara C. Nanayakkara Director



Mr. Minki Brian HONG Director



Mr. Sim Senacheert Director



Mr. Ji Kyu JANG Director

#### **MESSAGE FROM CHAIRMAN**

It is our pleasure to present you with the financial performance of PRASAC Microfinance Institution Plc. in the first quarter of 2021 following the requirements of the Securities and Exchange Regulator of Cambodia (SERC).

Cambodia's growth model characterized by a narrow export base with a high degree of concentration of products and markets exhibited weaknesses years before the pandemic hit. While the country has a well-established, labor intensive and export-oriented garment industry, the manufacturing sector has remained largely engaged in the "cut-make-trim" process, the lowest value-added section of the entire value chain, for decades. The external competitiveness has gradually eroded, partly caused by rapidly rising wages made worse by a dollarized economy and exacerbated by challenges in doing business and investment climate reforms.

Due to uncertain global outlook remains a key challenge to Cambodia's recovery. Delays in global vaccine distribution could lead to persistence of the pandemic, while recurrence of community outbreaks will trigger more lockdowns. In this regard, risks include decline in tourist arrivals, slowdown in foreign investments and remittances, and a public health crisis. High credit growth in the banking sector remains a key risk to Cambodia's financial stability. More than half of households continued to experience income losses in December 2020 due to the COVID-19 pandemic though there are signs of recovery. In addition, the proportion of households negatively affected by the COVID-19 outbreak are much higher than those currently supported by the government's assistance program.

The Cambodia Government efforts to contain the impacts of the pandemic continue with emergence of new local outbreak. The COVID-19 vaccination program has also begun. The economy is now adjusting to cope with impacts of the pandemic. The Cambodia economy outlook is projected to recover and grow modestly, expanding at 4 percent in 2021, after contracting by 3.1 percent in 2020. The Cambodia Government is taking steps to attract further investment and promote trade by planning to introduce a new investment law in the second half of 2021, boosted by the recently signed Cambodia-China FTA and RCEP. Under Cambodia's economic recovery plan, efforts are under-way to boost competitiveness through investment climate reforms and leveraging of digital technologies. Efforts have also been made to support small and medium-sized enterprises through the newly established SME Bank of Cambodia, and to support innovative businesses through the Entrepreneurship Development Fund. The Government continues to pursue countercyclical fiscal policy including expanding the social protection program, while boosting public investment financed in large part by government savings. Real estate and mortgage sector shows sign of pick up. While the recovery of construction and real estate activity is a good sign, it is imperative to continue to closely monitor vulnerabilities arising from the prolonged increase of credit provided to the sector. Cambodia's fiscal position is expected to remain stable due to relatively large government savings. But further extension of the social assistance scheme beyond the currently planned timeframe would put significant pressure on the budget.

Despite this time of uncertainty, PRASAC continued to grow in all key areas, including the total assets, deposits and loans, profit as well as financial technology. We managed to smoothly carry out the ownership transfer transition and successfully listed PRASAC Corporate Bond on the Cambodia Securities Exchange (CSX). The first bond issuance of PRASAC marks the single largest funds raising in the history of Cambodia's Stock Exchange market. PRASAC was able to raise additional funds of 127.2 billion riel (USD 31.18 million) through the corporate bond issuance for the public offering on the Cambodia Securities Exchange (CSX).

Although we are facing big challenges and experiences on global economy crises, we have delivered strong operation and financial performance and consistent long-term shareholders interest. We have learned a lot from the challenges of the past several years that made PRASAC becomes a strong and stable institution for more than 25 years of sustainable growth. As results of the end of quarter I of 2021, the total assets were USD 3,746 million, growing 14.96% compared to same quarter of 2020. The deposit balance increased to USD 2,205 million, and the gross loan portfolio amounted up to USD 3,220 million. The shareholder's equity also grew and reached USD 555 million in the reported period.

Although 2020 and Quarter I of 2021 are an unprecedented challenging year, the Board and shareholders have confidence that PRASAC's leadership, strategy and people will enable PRASAC to continue its high level of performance for all stakeholders. In next two year, PRASAC doesn't have any plan to make additional raising funds or IPO from CSX yet.

On behalf of the Board of Directors, I wish to thank PRASAC's management and staff for their hard work, dynamism and strong dedication to grow the business along with customer's growth in harmony. I also wish to thank the Board of Directors, shareholders, customers, the Royal Government of Cambodia and especially the National Bank of Cambodia (NBC), Securities and Exchange Regulator of Cambodia (SERC) and Cambodia Securities Exchange (CSX) for their continuous support and advice.

ក្តើះស្ថានទីក្រុសិរញ្ជូនផ្ត ត្រូវសាគ៌ ន ទោវភាគ៌ថា ត្រាសាគ៌មិនទស្សមាយ ខ PRASAC MICROFINANCE INSTRUMION PL "PRASAC MFI PLC."

13 May 2021

Kwi Sang JUN Chairman

# **CONTENTS**

Financi	ial Highlight	i
Financi	ial Summary Charts	ii
Board o	of Directors	iii
Messag	ge from Chairman	iv
Part 1 -	- General Information of the Listed Entity	1
A.	Identity of the Listed Entity	1
B.	Nature of Business	1
C.	Quarter's Key Events	2
Part 2 -	- Information on Business Operation Performance	3
A.	Business Operation Performance Including Business Segments Information	3
В.	Revenue Structure	3
Part 3 -	- Financial Statements Reviewed by the External Auditor	4
Part 4 -	- Management's Discussion and Analysis (MD&A)	5
A.	Overview of Operations	5
В.	Significant Factors Affecting Profit	7
C.	Material Changes in Sales and Revenue	8
D.	Impact of Foreign Exchange, Interest Rates and Commodity Prices	8
E.	Impact of Inflation	14
F.	Economic, Fiscal and Monetary Policy of Royal Government	14
Part 5 -	Other Necessary Information for Investor Protection	16
Sianatu	ure of Directors of the Listed Entity	17

## PART 1 - GENERAL INFORMATION OF THE LISTED ENTITY

#### A. IDENTITY OF THE LISTED ENTITY

Entity name in Khmer	គ្រឹះស្ថានមីក្រូហិរញ្ញវត្ថុប្រាសាក់ ម.ក			
In Latin	PRASAC Microfinance Institution Plc.			
Standard code	KH2000131A42			
Address	Building № 212, Street 271, Sangkat Tuol Tumpung 2, Khan Chamkarmon, Phnom Penh, Cambodia.			
Phone number	+855 23 999 911 / +855 86 999 911			
Fax	+855 23 216 362			
Website	www.prasac.com.kh			
Email	info@prasac.com.kh			
Company registration number	00001157 Date: 11 September 2011			
License number	M.F 10 Issued by: National Bank of Cambodia Date: 19 October 2012			
Disclosure document registration number issued by SERC	067/20SECC/SSR Date: 30 March 2020			
Representative of the listed entity	Mr. Sim Senacheert			

#### **B. NATURE OF BUSINESS**

PRASAC has a microfinance deposit taking license from the National Bank of Cambodia (NBC), and has operated for more than 25 years in the microfinance and banking industry in Cambodia. PRASAC is currently the largest microfinance institution in terms of assets, loan portfolio, loan quality, net profit, customer deposits and ranks among the top five commercial banks in Cambodia.

PRASAC is dedicated to offering full-fledged financial services namely loans, deposits, PPWSA bill payment, EDC bill payment, PPSWMA bill payment, tuition fee payment, phone top-up from all telecom companies, interbank fund transfer between member banks and FI of Bakong and Retail Pay system, Inter-branch fund transfer, cash-by-code, foreign exchange, Cambodian Shared Switch (CSS) or use PRASAC's ATM card to withdraw cash from member banks and FI of CSS, fast payment, payroll, automated teller machine (ATM), cash deposit machine (CDM), mobile banking, internet banking, POS, bank confirmation, standing instruction and other services to target clients.

As a market leader with total assets of USD 3,746 million as of 31 March 2021, PRASAC operates the second largest branch network, with 182 branches in Cambodia. PRASAC has strong financial operations, customer care, and a modern, transparent and dynamic core banking system for serving the needs of customers and the public.

#### C. QUARTER'S KEY EVENTS

- During Q1 2021, PRASAC has entered in to 3 borrowing agreements for 3 years tenor totaling of USD 60.50 million with local bank lenders and oversea lenders of USD 33 million and USD 27.50 million respectively to support its lending activities.
- PRASAC teamed up with Phnom Penh Solid Waste Management Authority (PPSWMA) to offer convenient waste collection bill payment service.
- PRASAC launched bill payment service of EDC of Svay Rieng, Krong Bavet, Chiphou, and Kampong Rou district via PRASAC Mobile Banking and PRASAC Internet Banking in a fast and convenient manner anywhere and anytime and there is no fee charge.
- PRASAC launched Metfone PINIess top-up service via PRASAC Mobile Banking and ATM easily at anytime and anywhere without fee charge.
- PRASAC sponsored Kindle e-books and backpacks for student champions in the 5th National Reading Day held virtually under the theme, "Reading amid Covid-19 Pandemic".
- PRASAC received a certificate of appreciation sealed by Samdech Akka Moha Sena Padei Techo Hun Sen, Prime Minister of Cambodia, for its commitment of tax obligation to the state and being named the 2<sup>nd</sup> largest taxpayer in Cambodia for 2020.

# PART 2 - INFORMATION ON BUSINESS OPERATION PERFORMANCE

# A. BUSINESS OPERATION PERFORMANCE INCLUDING BUSINESS SEGMENTS INFORMATION

Key Achievement	March 2021	December 2020	December 2019
Loan			
Number of Borrowers	447,999	442,833	417,044
Total Gross Loans (in Million Riels)	13,023,628	12,249,042	10,164,918
Deposit	'		
Number of Depositors	638,746	627,188	600,204
Total Deposit (in Million Riels)	8,920,855	8,542,691	7,480,682
Others	'		
Operating Branches	182	182	180
Number of Staffs	8,904	9,042	9,091
Number of POS Terminals	505	514	509
Number of ATMs	142	141	135
Number of Active ATM Cards	55,575	56,060	57,834
Number of Active Mobile & Internet Banking	23,556	21,213	15,431

## **B. REVENUE STRUCTURE**

				2021 2020		Quarter 1 2019	
No.	Source of Revenue	Amount (in Million Riel)	(%)	Amount (in Million Riel)	(%)	Amount (in Million Riel)	(%)
1	Interest Income	482,284	95.15%	423,385	94.62%	337,731	95.25%
2	Fees and commission income	8,824	1.74%	7,921	1.77%	946	0.27%
3	Other Income	15,767	3.11%	16,132	3.61%	15,905	4.49%
	Total Revenue	506,875	100%	447,438	100%	354,582	100%

# PART 3 - FINANCIAL STATEMENTS REVIEWED BY THE EXTERNAL AUDITOR

Please refer to the Annex for Interim Financial Statement Review by the Independent Auditor.

# PART 4 - MANAGEMENT'S DISCUSSION AND ANALYSIS (MD&A)

The following discussion and analysis are the discussion of PRASAC's management team on the operational results and financial situation based on Financial Statement as of 31 March 2021, which is reviewed by KPMG (Independent Auditors). Financial Statement have been prepared in accordance with Cambodian International Financial Reporting Standard (CIFRS) and follows regulations and guidelines of National Bank of Cambodia. The management team discussed and analyzed only the key component of the Financial Statement and key factors that affect PRASAC's profitability.

#### A. OVERVIEW OF OPERATIONS

#### 1. REVENUE ANALYSIS

PRASAC generates revenue from the three major sources as follows:

- Interest income: Loan to customers and deposit with banks.
- Fees and commission income: Fee income from loans, card issuing fee and local remittances services.
- Other income: Penalty from loans, recovered loans, foreign exchange gains and others.

#### 2. REVENUE BY SEGMENT ANALYSIS

	Source of	Quarter 2021	1	Quarter 1 2020		
No.	Revenue	Amount (in Million Riel)	Percentage (%)	Amount (in Million Riel)	Percentage (%)	
1	Interest Income	482,284	95.15%	423,385	94.62%	
2	Fees and commission income	8,824	1.74%	7,921	1.77%	
3	Other Income	15,767	3.11%	16,132	3.61%	
Total Revenue		506,875	100%	447,438	100%	

Interest income is the main source for PRASAC to generate revenue. In first quarter 2021, interest income represents 95.15% of the total revenue while 99.93% of the total interest income generated from the loans from customer. Comparing to prior year with the same period, there is no much fluctuation movement of PRASAC's revenue by segment.

#### 3. GROSS PROFIT MARGIN ANALYSIS

Gross profit margin does not present in the format of statement of comprehensive income prepared by PRASAC. However, it presents net interest income resulting from interest income less interest expense which is indicated in section 4. Profit / (loss) before tax analysis.

#### 4. PROFIT / (LOSS) BEFORE INCOME TAX ANALYSIS

Statement of Profit or Loss Before Income Tax	Quarter 1 2021 (in Million Riel)	Quarter 1 2020 (in Million Riel)	Variance (in Million Riel)	Variance (%)
Interest income	482,284	423,385	58,899	13.91%
Interest expense	(203,834)	(196,682)	(7,152)	3.64%
Net interest income	278,450	226,703	51,747	22.83%
Fees and commission income	8,824	7,921	903	11.40%
Fees and commission expense	(86)	(131)	45	-34.35%
Net fees and commission income	8,738	7,790	948	12.17%
Other income	11,681	11,443	238	2.08%
Grant income	1,482	-	1,482	100%
Net foreign exchange gain	2,604	4,689	(2,085)	-44.47%
Total other income	15,767	16,132	(365)	-2.26%
Total interest, fees, commission and other income	302,955	250,625	52,330	20.88%
Personnel expenses	(82,743)	(76,932)	(5,811)	7.55%
Provisions for expected credit losses	(17,260)	(26,702)	9,442	-35.36%
General and administrative expenses	(14,780)	(16,026)	1,246	-7.78%
Depreciation and amortization	(6,542)	(6,423)	(119)	1.85%
Profit before income tax	181,630	124,542	57,088	45.84%

In first quarter 2021, profit before income tax increased by KHR 57,088 million equivalent to 45.84% compared to the same period in 2020. The main reason of increasing profit before income tax during this quarter is interest income which is grew by KHR 58,899 million due to growth of gross loan portfolios while the total expenses also decreased by KHR 4,758 million equivalent to -3.77% compared to first quarter 2020.

#### 5. PROFIT / (LOSS) AFTER INCOME TAX ANALYSIS

Statement of Profit or Loss After Income Tax	Quarter 1 2021 (in Million Riel)	Quarter 1 2020 (in Million Riel)	Variance (in Million Riel)	Variance (%)
Profit before income tax	181,630	124,542	57,088	45.84%
Income tax expense	(35,652)	(25,046)	(10,606)	42.35%
Net profit for the period	145,978	99,496	46,482	46.72%

In first quarter 2021, profit after income tax had significantly increased by KHR 46,482 million equivalent to 46.72% that caused the tax on income also increased. Due to the result of net profit in quarter 1 2021, PRASAC has achieved a great result with Return on Average Assets of 0.98% and Return on Average Equity of 6.72% for three-month period of net profit from 01 January to 31 March 2021.

#### 6. TOTAL COMPREHENSIVE INCOME / (LOSS) ANALYSIS

Statement of Comprehensive Income	Quarter 1 2021 (in Million Riel)	Quarter 1 2020 (in Million Riel)	Variance (in Million Riel)	Variance (%)
Net profit for the period	145,978	99,496	46,482	46.72%
Translation difference	(503)	(1,903)	1,400	-73.57%
Total comprehensive income	145,475	97,593	47,882	49.06%

Other comprehensive income item consisting of only translation difference resulting from assets and liabilities are translated at the closing rate as at the statement of financial position date whereas the items in the statements of comprehensive income and cash flows are translated into KHR using the average rate for the period while share capital is translated at the historical rate of KHR 4,000 per USD 1.

#### 7. FACTORS AND TRENDS ANALYSIS AFFECTING FINANCIAL CONDITIONS AND RESULTS

Below are the factors and challenges have significant impact on financial conditions and results in first quarter 2021:

- Although there has been February 20 Community Event of COVID-19, but it doesn't have much impact on business from COVID-19 outbreak during this quarter.
- The first two months of 2021, most of business operated as normal since the community outbreak of COVID-19 has started from 20 February 2021.

#### **B. SIGNIFICANT FACTORS AFFECTING PROFIT**

#### 1. DEMAND AND SUPPLY CONDITIONS ANALYSIS

PRASAC is the largest microfinance institution in Cambodia which provides a broad range of innovative and diversified products and services delivered via modernized distribution channels. Due to MDI status, PRASAC focus more on MSME and seeking to expand its business operations by taking advantage of a supply gap for banking services in Cambodia, particularly in rural areas. PRASAC has also identified opportunities to increase profitability on existing customers and attract new customers by offering additional and flexible products and services.

PRASAC is continuously updating and expanding its line of products and services to meet the satisfaction of its customers. PRASAC is investing heavily in FinTech and digitalization of products and services to increase accessibility, convenience, ease of use, and to allow customers to perform self-service banking via mobile banking (smart phone) anywhere at any time and anywhere.

#### 2. FLUCTUATIONS IN PRICES OF RAW MATERIALS ANALYSIS

PRASAC is operating as microfinance institution to provide financial products and services to customers, therefore the analysis of fluctuations in prices of raw material is not applicable to the Company.

#### 3. TAX ANALYSIS

PRASAC is obliged to pay taxes and excises to the state under the existing laws of Cambodia. PRASAC is a large taxpayer and is required to pay tax under the real regime tax system as set forth by the General Department of Taxation. Tax expenses include current tax and deferred tax. Tax expenses are recorded in the statement of comprehensive income.

For good practice on tax compliance, PRASAC was awarded "GOLD" certificate of tax compliance from General Department of Taxation on 06 March 2020 with 2 years validity period for the year 2020 and 2021.

#### 4. EXCEPTIONAL AND EXTRAORDINARY ITEMS ANALYSIS

At the date of this report, management is not aware of any exceptional and extraordinary items, transaction or event of a material and unusual nature accruing that may significantly impact to the financial statement of the Company. With current status of the coronavirus (COVID-19) outbreak, management will continuously pay close attention to the development of the COVID-19 outbreak in Cambodia and its impact to the Company's operation.

#### C. MATERIAL CHANGES IN SALES AND REVENUE

In quarter 1 2021, PRASAC earned total revenue around KHR 506,875 million increased 13.28% compared to the same period in prior year. Net interest income increased from KHR 226,703 million to KHR 278,450 million, while gross loan portfolio slightly increased 17.72%. Although, Cambodia's economy affected by COVID-19 outbreak for the whole year 2020 and continues to the first quarter 2021, PRASAC is still managed and operating in a good profitability.

#### IMPACT OF FOREIGN EXCHANGE, INTEREST RATES AND COMMODITY PRICES

#### 1. FOREIGN EXCHANGE RISK

Foreign exchange risk involves losses that may occur due to fluctuations in currency exchange rates. PRASAC's business activities cross three main currencies – KHR, USD, and THB. Volatility in exchange rates may have a material impact on PRASAC's operating income and profitability.

Exchange rates are regularly monitored by the Treasury Department. PRASAC policies stated that it shall not engage in activities to derive income from proprietary trading or speculation on the movements of exchange rates, interest rates, or value of securities. PRASAC is not authorized to maintain a proprietary trading book in short-term foreign currency instruments. Any foreign currency transaction or position owned must display a clear linkage to client-related business.

#### Limit

Risk Measure	Limit
Aggregate Foreign Currency Position to Total Regulatory Capital	≥ -20 and ≤ 20%
Single Foreign Currency Position to Total Regulatory Capital	≥ -20 and ≤ 20%

The Asset and Liability Committee is responsible for taking appropriate measures to maintain the foreign currency risk exposure within these limits at all times.

#### **Actions on Forex**

The Asset and Liability Committee (ALCO) will monitor current and forecast adherence to the limits above and will determine appropriate counterbalancing measures should the actual position threaten to be breached.

Acceptable foreign exchange risk management instruments that may serve to reduce the net long or short foreign exchange position in certain currencies include the following:

- creating additional offsetting Forex assets (in case of an underlying short position) or offsetting
  Forex liabilities (in case of an underlying long position).
- reducing (selling) Forex assets or buying back liabilities in the cash market for immediate value.
- using forward transactions to offset Forex assets or liabilities that would otherwise create an excessive short or long net open position.
- converting Forex liabilities into effective functional currency positions using cross currency swaps.

The detailed net open position calculation is provided in the following table:

As at 31 March 2021 (in Million Riel or Percentage)	USD	KHR	ТНВ	Total
Assets	13,204,072	1,865,288	84,065	15,153,425
Liabilities and capital	13,525,948	1,489,834	137,643	15,153,425
Off-balance sheet assets	404,702	400	-	405,102
Off-balance sheet liabilities	404,702	400	-	405,102
(+) long / (-) short	(321,876)	375,454	(53,578)	-
Net open position / net worth %	-14.05%	16.38%	-2.34%	-
Limit %	± 20%	± 20%	± 20%	-
Excess	N/A	N/A	N/A	-

#### 2. INTEREST RATE RISK

Interest rate risk is commonly defined as the possibility that changes in the prevailing market interest rate levels produce an adverse impact on PRASAC's income and the value of its assets and liabilities, with consequential effects on PRASAC's equity. Interest rate changes have an impact on the net interest income of PRASAC when there is an imbalance between assets and liabilities on which interest is applicable. Any significant changes in interest rates could have a material adverse effect on PRASAC's financial performance and profitability. An analysis of the interest rate risk pertaining to PRASAC's assets and liabilities is disclosed in the table on the following page:

As at 31 March 2021 in Million Riel	Up to 1 month	1-3 months	3-12 months	1-5 years	Over 5 years	Non-interest sensitive	Total
Financial assets							
Cash on hand	-	-	-	-	-	766,642	766,642
Balances with the NBC	323,600	1,514	602	-	-	317,357	643,073
Balances with other banks	1,436	-	-	-	-	8,523	9,959
Loans to customers	270,685	479,585	2,202,632	8,243,276	1,609,502	-	12,805,680
Other assets	-	-	-	-	-	2,445	2,445
Total financial assets	595,721	481,099	2,203,234	8,243,276	1,609,502	1,094,967	14,227,799
Financial liabilities			,				
Deposits from banks and other financial institutions	44,655	13,165	171,148	-	-	-	228,968
Deposits from customers	1,460,235	1,586,573	5,345,188	299,891	-	-	8,691,887
Borrowings	36,955	184,071	1,091,711	1,943,260	3,395	-	3,259,392
Subordinated debts	-	34,348	75,559	250,493	94,528	-	454,928
Bonds payable	-	-	-	126,766	-	-	126,766
Other liabilities	-	-	-	-	-	45,215	45,215
Total financial liabilities	1,541,845	1,818,157	6,683,606	2,620,410	97,923	45,215	12,807,156
Maturity Gap	(946,124)	(1,337,058)	(4,480,372)	5,622,866	1,511,579	1,049,752	1,420,643

#### **Risk Mitigation:**

#### Re-pricing Gap Management

The interest rate gap is a common form of interest rate sensitivity measurement. The re-pricing gap is equal to rate sensitive assets (RSA) minus rate sensitive liabilities (RSL).

PRASAC strives to achieve a balance between reducing risk to earnings from adverse movements in interest rates and enhancing net interest income through correct anticipation of the direction and extent of interest rate changes. By running positive near-term gaps, PRASAC will benefit if interest rates rise, and by running negative gaps PRASAC will benefit if interest rates fall. PRASAC's interest rate exposure limit is complied with and reviewed on a monthly basis. The gap reports are used to measure the magnitude of risk to interest income arising from interest rate movements. PRASAC focuses on net gaps in the 30, 90, 180, 270 and 365-days cumulative timeframes.

PRASAC takes into account the following limitations of re-pricing gap analysis:

- Interest rates on assets and liabilities do not always move by the same magnitude or velocity
- Optional features of many deposit instruments and loans are not readily determinable
- Exposures arising from new business generally are not captured
- Re-priceable investments/funds may roll off at rates significantly different from current rates.

In order to address the limitations of traditional re-pricing gap analysis, PRASAC maintains additional interest rate simulations (see below).

#### Net Interest Income Simulation

The focus of this simulation is to measure risk to net income by projecting the future composition of PRASAC's assets and liabilities and applying different interest rate scenarios. Simulation modeling includes "what if" analyses to determine the effect of different strategies on PRASAC's risk profile and profitability.

By using simulations, PRASAC considers realistic assumptions about the speed and magnitude of the loan and deposit product rate reactions in response to market changes in various currencies. The impact of prepayment rates on loans is also taken into account. Management carefully assesses and documents the assumptions underlying the simulations. Second round effects about changes in loan demand and deposit supply following the assumed rate adjustments are not part of the simulation.

While simulations can adequately assess short-term (1 year) interest rate risk, PRASAC does not rely on this analysis to capture and isolate the risks associated with longer term re-pricing imbalances. Duration-weighted gap analysis of the balance sheet is utilized to evaluate long-term fixed-rate positions.

#### **Duration-Weighted Re-pricing Gap**

In addition to the sensitivity of current income, an interest rate re-pricing gap report can also be used to provide a rough estimation of the value impact on assets and liabilities following a market interest rate change. By assessing the economic value change of assets and liabilities following such a rate shock, PRASAC can determine the economic loss or gain in equity value at the different simulation levels.

PRASAC calculates a matrix of more precise duration estimates for each cell in the re-pricing gap report, i.e. the intersections between time intervals and balance sheet line items. For this purpose,

PRASAC maintains sufficiently granular time bands at the long end of the re-pricing schedule. These more distant gaps naturally become more important for their long-term economic capital impact. Duration analysis requires knowledge of the average contractual rates applicable to each line item and the new market discount yields following the rate change. With these assumptions, PRASAC may calculate a matrix of modified duration weights that are applied to the cells of the parallel re-pricing gap report.

The economic capital perspective in duration-weighted gap methods emphasizes the long-term balance sheet value impact of interest rate changes. This is an important complement to the strictly short-term earnings approach underlying the net interest income simulation.

#### Interest Rate Risk Limits

The Interest Rate Risk limits are as follows:

Interest Rate Risk Measure	Definition	Limit
Net Interest Income at Risk – <b>Re-pricing</b> <b>Gap</b>	<b>Using re-pricing gap analysis</b> , market rate scenarios of:	≤ 25% of Recent Actual Net Interest Income
	+200 /-100 bps in the 4-yr USD swap rate, +200/200 bps in top 10 banks KHR 1 year Deposit Rate, and +200/-200 bps in THB 3-Month BIBOR	
	may separately and in combination not lead to a deterioration of more than 25% of net interest income compared to rolling prior 12 months actual net interest income.	
Forward Net Interest Income at Risk – Simulation	Using simulation, market rate scenarios of:	≤ 25% of projected 12- months of forward Net Interest Income
	+200 /-100 bps in the 4-yr USD swap rate,	
	+200/-200 bps in top 10 banks KHR 1 year Deposit Rate, and	
	+200/-200 bps in THB 3-Month BIBOR	
	may separately and in combination not lead to a cumulative deterioration of more than 25% of net interest income compared to the current budget 12 months forward. Simulation includes new business as per budget and detailed assumptions about the basis co-movement of asset and liability product rates.	
Economic Capital at Risk - <b>Duration Gap</b>	Using a per-currency duration-weighted re-pricing gap, the economic capital at risk from a rate shock scenario as below may separately or in combination not lead to a loss of more than 20% of total regulatory capital: +200 /-100 bps in the 4-yr USD swap rate,	≤ 20% of Regulatory Net Worth
	+200/-200 bps in top 10 banks KHR 1 year Deposit	
	Rate, and	
	+200/-200 bps in THB 3-Month BIBOR	

#### Interest Rate Risk Management Actions

In the event that the current or forecasted balance sheet structure should lead to a likely breach of one or several of the interest rate risk limits above, it is the responsibility of the Asset and Liability Committee to devise strategies for adjusting PRASAC's balance sheet position in order to reduce interest rate risk exposure and maintain limit compliance.

Acceptable interest rate risk management instruments that PRASAC may deploy to manage interest rate risk are:

- creating an additional variable or fixed rate assets or liabilities in particular currencies to offset existing imbalances,
- selling certain fixed rate or variable rate assets or buying back (pre-paying) certain fixed rate or variable rate liabilities for immediate value,
- using over-the-counter interest rate forward transactions or long-term fixed-rate securities to offset existing fixed rate contracts on the asset or liability side,
- converting variable rate liabilities into fixed rate liabilities or vice versa using interest rate swap agreements.

Note that derivative overlay transactions, such as interest rate forwards and interest rate swap agreements require Board approval similar to the Board resolutions required for the underlying commercial borrowing transactions. The Board will only authorize forward or swaps in interest rate instruments for the purposes of risk reduction or hedging. Trading such instruments or making markets in them under an independent profit motive that is not related to an interest rate risk reduction strategy is specifically not allowed at PRASAC.

#### D. IMPACT OF INFLATION

- Inflation is very important for PRASAC because PRASAC typically deal normal financial instrument such as making loan about 82.36% of its total assets of which 12.15%, 0.78% and 87.06% is in Khmer Riel, Bath Thai and United States Dollar respectively.
- Cambodia's economy recovered strongly in 2016-19 with real GDP growth of 7.0%, 7.0%, 7.5% and 7.0% p.a.
- In the lasts 5 years record the CPI stood at an average year-on year of 2.5% p.a.
- The economy is to a large extent dollarized; the exchange rate moves within a small bandwidth for the last ten years.
- Registered unemployment at 1.02% in 2019.
- Due to COVID-19 all GDP of Cambodia for 2020 will drop down to -1.6% (IMF April 2020).

#### E. ECONOMIC, FISCAL AND MONETARY POLICY OF ROYAL GOVERNMENT

- Government accumulates USD 400 million of savings for the use of COVID-19 emergency cases.
- Reduce tax for tourism sectors. Improve infrastructure and reduce cost of operation. Reduce
  6 holidays in year to increase productivities.
- Reserve USD 3 billion ahead for possible impacts COVID-19 and European Union's Everything But Arm's (EBA) trade scheme.
- Reserve USD 600 million to 800 million to lend to banks and MFIs to stimulus economy.
- Appeal banks and MFIs to reschedule loans during this COVID-19 period.
- Existing loan: Reduce withholding tax of borrowing to 10% from April to December 2020. New loan: Reduce withholding tax of borrowing to 5% from April to December 2020, then 10% from January to December 2021. From 2022, previous withholding tax (WHT) will be applied.
- Delay in offering seniority payment to employees for year 2020.

- Cambodia reduces all expenses for 3 years (strategic plan for 2021-2023).
- Government has prepared and gives USD 125 million to more than 600,000 poor and vulnerable families.
- The government adjusted quarantine measures and prepare special arrangements for potential investors, technical experts and consultants who come to the Kingdom.

#### The National Bank of Cambodia (NBC)'s interventions:

- NBC requested banks and financial institutions to reduce loan-related fees and cancel fines for borrowers for the rest of the year as the Kingdom battles the COVID-19 pandemic.
- Encourage to continue lending to priority sectors (i.e. tourism, garment, construction, ...)
- Delay the implementation of the Capital Conservation Buffer (CCB) requirement until next year.
- Reduce the interest rate on the Liquidity-Providing Collateralized Operation (LPCO) up to 0.5%. Decrease the interest rate for the Negotiable Certificate of Deposits (NCD).
- Reduce the Reserve Requirement Rate (RRR) on deposit balance from 8% for KHR and 12.5% for USD to 7% until the end of 1st quarter 2021.
- Reduce Liquidity Coverage Ratio (LCR) to appropriate level if it is necessary.
- Issued guideline on reschedule loans that impact from COVID-19, especially priority sectors.
- Encourage all institutions and clients to use digital financial services rather than use cheque or cash for payment.

# PART 5 - OTHER NECESSARY INFORMATION FOR INVESTOR PROTECTION

PRASAC Bonds guaranteed by CGIF. According to the Prakas on Public Issuance of Debt Securities, there is no requirement to have a credit rating on the corporate bond but the credit rating of the guarantor is required.

CGIF has been assigned credit ratings of:

- "AA/A-1+" Global (Long Term & Short Term), Stable Outlook, by S&P Ratings on 22 Jun 2018
- "gAAA/seaAAA/AAA", Global/ASEAN/National, Stable Outlook, by RAM Ratings on 16 Jan 2019
- "AAA" National, Stable Outlook, by MARC on 14 Jan 2019
- "AAA" National, Stable Outlook, by TRIS Ratings on 10 Oct 2018
- "AAA" National, Stable Outlook, by Fitch Ratings Indonesia on 15 Nov 2018

Guaranteed by CGIF. Pursuant to the CGIF Guarantee, CGIF will irrevocably and unconditionally guarantee to the Bondholders' Representative the full and punctual payment of each Guaranteed Amount. For the purposes of the CGIF Guarantee, "Guaranteed Amount" means:

- any Principal Amount and any Scheduled Interest which is overdue and unpaid (whether in whole or in part) by the Issuer under the Terms and Conditions and the bondholder's agreement;
- any Additional Accrued Interest; and any Bondholders' Representative Expenses, (in each case as defined in the CGIF Guarantee).

The guarantee amount is subject to the terms of the guarantee in the form attached as Annex C to the Terms and Conditions (the "CGIF Guarantee").

# Signature of Directors of the Listed Entity

13 May 2021 Seen and Agreed

Mr. Sim Senacheert

Director

Mr. Minki Brian Hong

Director



# PRASAC MICROFINANCE INSTITUTION PLC.

Building № 212, Street 271, Tuol Tumpung 2, Chamkarmon, Phnom Penh, Cambodia

Phone: +855 23 220 102 | Customer Service: +855 23 / 86 999 911 | Fax: +855 216 362 | P.O. Box: 2412

Email: info@prasac.com.kh | Website: www.prasac.com.kh | Incorporation Registration №: 00001157

Private Company